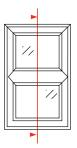
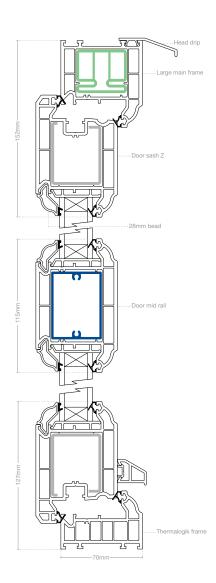
# **PRODUCT SPECIFICATION**

### **RESIDENTIAL DOORS**

Inward opening, internally glazed







## eurologik70 DOUBLE GLAZED SPECIFICATION

#### **PROFILES**

- Eurocell eurologik70 70mm system
- Large with slim outer frame threshold

#### **REINFORCEMENTS**

- PVC-U Thermal Inserts
- Steel and Aluminium

#### **CILL OPTIONS**

Standard: 85mm (130mm\*), 150mm (195mm\*) and 180mm (225mm\*)

\* When used with cill extender

#### **ACCREDITATIONS**

- Eurocell eurologik70 profile system is BBA certified
- BS EN 12608, PAS 23 /24

#### **STYLE**






Chamfered

#### THERMAL PERFORMANCE



#### **COLOUR OPTIONS**

#### Standard colours



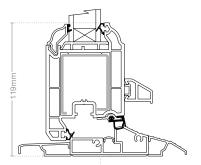
<sup>\*</sup> White Ash and Irish Oak available in Ovolo styles only. Anthracite Grey and Slate Grey available in Chamfered only

#### MIN /MAX SIZES

If the doors are to be manufactured are outside these sizes, please consult Eurocell's technical department.

System	Width (mm)	Height (mm)
Residential doors	Max: 1000	Max: 2300
(outer to outer)	Min: 800	Min: 1800

#### LOW THRESHOLD AVAILABLE



Low threshold assembly EWS 7545A and EWS 7546A

**EUROCELL ACCREDITATIONS** 







